Academic Exchange Agreements with Foreign Universities and Colleges

Countries / Area	University	Date of Agreement			
North Americ	ca and South America				
	Eastern Washington University	1999			
	Tennessee Technological University	2013			
	The Pennsylvania State University				
USA	University of Alabama at Birmingham	2011*			
	University of Wisconsin, Superior	2006*			
	Montana State University	2017			
	Idaho State University	2017			
Canada	O School of Continuing Studies at McGill University	2011			
	○ TRIUMF	2017			
Peru	O Universidad Nacional Agraria La Molina	2001			
Europe					
Germany	O Forschungszentrum Julich Gmbh	2018			
Spain	Alcala University	2014			
United	University of Worcester	2016			
Kingdom	Gloucestershire College	2015			
France	L'Institut de Radioprotection et de Surete Nucleaire(IRSN)	2016			
	O Universite de Rennes 1	2017			
Republic of Bulgaria	Sofia University	2015			
Oceania					
Australia	University of Technology Sydney	2016			
New Zealand	College of Science, University of Canterbury	2017			
East Asia					
	Fudan University	1988			
	University of International Relations	2010			
	Zhejiang University	2002*			
	Inner Mongolia University for the Nationalities	2016			
	East China Normal University	2017			
	O College of Foreign Languages, Baicheng Normal University	2014			
China	O College of Nuclear Science and Technology, Beijing Normal University	2008			
	 Hebei University of Technology 	2006			
	Institute of Theoretical Physics Academia Sinica	1998			
	O Nanjing Agricultural University	2001			
	O Northwest A&F University	2010			
	O Wuhan University of Science & Technology	2006			
	Chungbuk National University	1991			
Kana	Inje University	2005			
Korea	Kookmin University	2011			
	O The Radiation Science, Korea Atomis Energy Research Institute	2017			
Taiwan	Providence University	2009			

Countries / Area	University	Date of Agreement
Southeast As		-
	Bogor Agricultural University	2009*
	Gadjah Mada University	2010*
	Sriwijaya University	2015
	Udayana University	2009*
Indonesia	Universitas Pendidikan Indonesia	2011
maonoola	Universitas Jenderal Soedirman	2016
	Andalas University	2017
	 Institute for Research and Community Service Institut Teknologi Bandung 	2014
	Indonesian Agency for Agricultural Research and Development of the Ministry of Agriculture	2016
	Vietnam National University, Hanoi	2010
	• Vietnam National University-Hanoi, College of Social Sciences and Humanities	2007
Viet Nam	 Hue University, College of Foreign Language 	2013
Victivani	Institute for Northeast Asian Studies Vietnam Academy of Social Sciences	2015
	○ VNU University of Science, Vietnam National University, Hanoi	2014
	Dhurakij Pundit University	2015*
	Kasetsart University	2014*
Kingdom of	Phuket Rajabhat University	2013
Thailand	Chiang Mai University, Thailand	2016
	Faculty of Agriculture, Khon Kaen University	2011
	○ King Mongkut's University of Technology Thonburi	2014
	Faculty of Science, Ubon Ratchathani University	2017
Philippines	De La Salle University	1997
Malaysia	Universiti Sains Malaysia	2016
Brunei	Universiti Brunei Darussalam	2016
South Asia		
Bangladesh	O Bangladesh Agricultural University	2006
Sri Lanka	 Faculty of Agriculture, University of Ruhuna 	2009

As of May 23, 2018

Academic Year of 2017

Agreement with Universities

Agreement with Colleges Institutes

* Re- signed

Number of International Students

	Colleges						Graduate Schools					
Countries/Area	Humanities and Social Sciences		Science	Engineering	Agriculture	Total	Humanities and Social Sciences		Science and Engineering	Agriculture	Total	Sum Total
China	29(18)	5(3)	9(5)	50(7)	4(1)	97 (34)	36(19)	5(4)	45(7)	7(4)	93 (34)	190(68)
Malaysia				25(8)		25 (8)			2(1)		2 (1)	27(9)
Indonesia	2	1(1)	1	1		5 (1)			1	11(6)	12 (6)	17(7)
Korea	7(3)	1	3(2)	2(1)		13(6)			1(1)		1 (1)	14(7)
Viet Nam	2(2)		1(1)	4	2(2)	9(5)			1		1	10(5)
Iran						0			8(2)		8 (2)	8(2)
Taiwan	2(2)		2	1		5(2)					0	5(2)
Afghanistan						0				3	3	3
Brunei	3(3)					3(3)					0	3(3)
Thailand	2(1)					2(1)				1(1)	1 (1)	3(2)
USA	2					2					0	2
Hong Kong	1			1		2					0	2
Egypt						0			2		2	2
Bangladesh						0			1(1)		1 (1)	1(1)
Bulgaria	1(1)					1(1)					0	1(1)
Kazakhstan	1(1)					1(1)					0	1(1)
Cameroon						0			1		1	1
Cote d'Ivoire				1		1					0	1
Nigeria						0		1			1	1
Nepal						0			1(1)		1 (1)	1(1)
Peru		1				1					0	1
Montenegro						0			1		1	1
Pakistan						0			1		1	1
Sum Total	52(31)	8(4)	16(8)	85(16)	6(3)	167(62)	36(19)	6(4)	65(13)	22(11)	129(47)	296(109)

Note: The figures in parentheses indicate the number of female students.

Number of Students Studying Abroad

		Colleges					Graduate Schools					
Classification	Humanities and Social Sciences	Education	Science	Engineering	Agriculture	Total	Humanities and Social Sciences	Education	Science and Engineering	Agriculture	Total	Sum Total
Foreign Exchange	12	0	1	1	1	15	0	0	0	0	0	15
Oerseas Study Tour	61	9	9	11	17	107	5	2	8	12	27	134
AIMS Program	1	0	2	0	12	15	0	0	0	0	0	15
Internship	8	1	1	0	0	10	0	0	2	0	2	12
Sum Total	82	10	13	12	30	147	5	2	10	12	29	176

Overseas Travel of Ibaraki University Staff Academic Year of 2017											
Purpose of Travel	Number of Staff	Supplier of Expenses Region	MEXT	Grants-in-Aid for Scientific Research	Endowments	JSPS	Japanese Governmental Bodies	Foreign Governmental Bodies	Private Expense	Others	Sum Total
Business Trips	302	Asia	56	26	4	14	19	1	9	23	152
Overseas Service	21	Europe	23	13	3	21	3	0	9	14	86
Sum Total	323	Middle and Near East	0	0	0	0	0	1	0	1	2
		North America	16	11	5	11	8	0	1	10	62
		Latin America	1	1	0	2	0	0	0	0	4
		Africa	0	1	0	0	1	0	0	0	2
		Oceania	5	3	1	1	2	0	1	2	15
		Sum Total	101	55	13	49	33	2	20	50	323

Note: Management Expenses Grants(Grants from the Government to National University Corporations supplied every fiscal year) are included in Grants from MEXT. MEXT: The Ministry of Education, Culture, Sports, Science and Technology JSPS: Japan Society for the Promotion of Science

Visiting Scholars from Abroad

Visiting Scholars holi Abload Acade								
Supplier of Region Expenses	MEXT	Grants-in-Aid for Scientific Research	JSPS	Japanese Governmental Bodies	Foreign Governmental Bodies	Private Expense	Others	Sum Total
Viet Nam	1			5				6
Indonesia			1		3			4
United kingdom	1			1				2
France	2							2
Korea				1				1
Thailand					1			1
Denmark				1				1
Germany				1				1
Egypt			1					1
USA							1	1
Sum Total	4	0	2	9	4	0	1	20

Number of Students

Colleges			As of May 1, 2018
Colleges	Departments	Total	Sum Total
	Department of Contemporary Social Studies	268(165)	
Humanities and Social Sciences	Department of Law, Economics and Management	250(104)	750 (426)
	Department of Humanities	232(157)	
[Humanities]	Humanities and Communication Studies	374(262)	889 (493)
	Social Sciences	515(231)	009(493)
	Teacher Training Course	989 (557)	
Education	Course for School Nurse Teacher	149(148)	1 260 (960)
Euucation	Course for Information and Culture	139(103)	1,369 (860)
	Course for Human Environmental Education	92 (52)	1
Science	Sciences	915(271)	915(271)
	Mechanical Systems Engineering	139(12)	
	Electrical and Electronic Systems Engineering	129(13)]
	Materials Science and Engineering	111 (33)]
	Computer and Information Sciences	327(15)	1
	Urban and Civil Engineering	243 (40)	
	Mechanical Systems Engineering (B)	41 (2)]
Engineering	Mechanical Engineering	311(10)	2,370(271)
	Biomolecular Functional Engineering	206(67)	1
	Materials Science and Engineering	127(17)	1
	Electrical and Electronic Engineering	266(15)	1
	Media and Telecommunications Engineering	163 (26)	1
	Intelligent Systems Engineering	176(11)]
	Intelligent Systems Engineering (B)	131(10)	1
	Food and Life Science	168(111)	
	Regional and Comprehensive Agriculture	171 (79)	
Agriculture	Biological Production Science	100 (50)	602 (319)
	Bioresource Science	82 (46)	1
	Regional Environmental Science	81 (33)	
Sum Total			6,895 (2,640)

Graduate Schoo	Graduate Schools			
Graduate Schools	Programs	Total		
Humanities and Social Sciences	Master's Program	69(34)		
Education	Master's Program	88(42)		
Education	Professional Degree Program	31 (7)		
Science and	Master's Program	759(96)		
Engineering	Doctoral Program	103 (20)		
Agriculture	Master's Program	92(43)		
Sum Total		1,142 (242)		
Agricultural Science	Doctoral Program	31 (16)		

Diploma Course for Graduate Students

Diploma Course	Major	Total
Advanced Course for Special Support Education	Education for Children with Intellectual Disabilities	25(21)

Note: 1 Departments in [] are discontinued. 2 The figures include international students. 3 The figures in parentheses indicate the number of female students.

Admission to Ibaraki University (Academic Year of 2017) Graduate Schools

Colleges		As of May 1, 2018
Colleges	The Number of Applicants	Enrollment
Humanities and Social Sciences	1,795	374
Education	1,444	287
Science	755	219
Engineering	1,967	561
Agriculture	561	170
Total	6,522	1,611

Graduate Schools As of May 1, 2018					
Graduate Schools	Programs	The Number of Applicants	Enrollment		
Humanities and Social Sciences	Master's Program	58	26		
Education	Master's Program	69	40		
	Professional Degree Program	18	15		
Engineering	Master's Program	461	394		
	Doctoral Program	27	23		
Agriculture	Master's Program	42	38		
Total		675	536		

Diploma Course for Graduate Students

Diploma Course for Graduate Students As of May					
Diploma Course	Major	The Number of Applicants	Enrollment		
Advanced Course for Special Support Education	Education for Children with Intellectual Disabilities	30	25		

Number of Graduates

Undergraduate	Academic Year of 2017				
Colleges	Departments	Total	Sum Total		
Humanities	Social Sciences	235	411		
	Humanities and Communication Studies	176	411		
	Teacher Training Course	217			
Education	Course for School Nurse Teacher	38	360		
Education	Course for Information and Culture	63	500		
	Course for Human Environmental Education	42			
Science	Sciences	219	219		
	Mechanical Engineering	102			
	Biomolecular Functional Engineering	59			
	Materials Science & Engineering	34			
	Electrical and Electronic Engineering	69			
Engineering	Media and Telecommunications Engineering	50	515		
	Computer and Information Sciences	67			
	Urban and Civil Engineering	54			
	Intelligent Systems Engineering	45			
	Intelligent Systems Engineering(B)	35			
	Biological Production Science	48			
Agriculture	Bioresource Science	42	122		
	Regional Environmental Science	32			
Sum Total	1,627				

Graduates with Degrees Conferred Academic Year of 2017

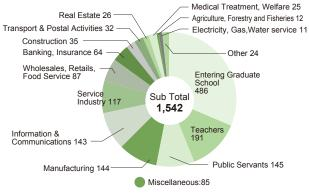
Graduate Schools	Programs	Total				
Humanities and Social Sciences	Master's Program	20				
Education	Master's Program	41				
Education	Professional Degree Program	19				
Science and Engineering	Master's Program	357				
	Doctoral Program	30				
Agriculture	Master's Program	32				
Sum Total		499				

Graduates with Diploma Received from Special Field Academic Year of 2017

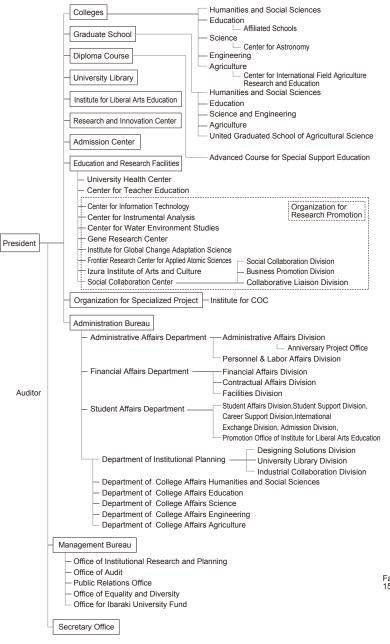
Adva	19				
Graduates with Diploma Received Academic Year of 20					
		Programs	Theses	Sum Total	Cumulative Total
Graduate School	Doctor	21	0	21	686
	Master	469	-	469	11,911
United Graduate School of Agricultural Science (Ibaraki University Students)		6	0	6	293

Major Fields of Employment of Graduates

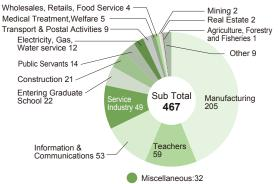
Undergraduates(Academic Year 2017) Sum Total 1,627



Organization



Graduates*(Academic Year 2017) Sum Total 499



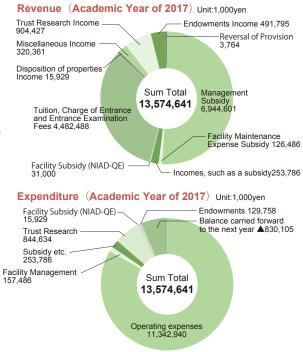
Note: \pm Included graduates finished Ph.D program without dissertation.

Number of Staff

	As of May 1, 2018					y 1, 2018			
Classification	Executives	Profesor	Associate Professor	Lecturer	Assistant Professor	Institutional Assistant	School Teachers	Clerical Staff	Total
Executives	7(1)								7(1)
Administration								284 (86)	284 (86)
College of Humanities & Social Sciences		53(10)	29(8)	5(2)	1	3(1)			91 (21)
College of Education		62(11)	40(11)	4(2)	3 (2)		85 (40)		194 (66)
Graduate School of Education		1	1	2(1)					4(1)
Graduate School of Science & Engineering (Science)		46 (2)	24(5)		3				73(7)
Graduate School of Science & Engineering (Engineering)		74(1)	50(1)	21 (4)	21 (2)				166 (8)
Agriculture		30(1)	22(2)	2	5(2)				59(5)
Institute for Liberal Arts Education		7(3)	11(2)	7(4)	2(1)				27(10)
Research & Innovation Center			1						1
Education & Research Facilities		4(1)	6	1	4(1)	1		4(2)	20(4)
Total	7(1)	277 (29)	184 (29)	42(13)	39(8)	4(1)	85 (40)	288 (88)	926 (209)

Note: The figures in parentheses indicate the number of female staff.

Finances



Note: 1 If the amount includes a fraction of less than one thousand yen, it shall be rounded down. 2 NIAD-QE: National Institution for Academic Degrees and Quality Enhancement of Higher Education.